

### FY2012 2Q Consolidated Financial Overview

CHUGAI PHARMACEUTICAL CO., LTD. Executive Vice President CFO Yoshio Itaya

July 26/27, 2012



## Forward-Looking Statements

This presentation may include forward-looking statements pertaining to the business and prospects of Chugai Pharmaceutical Co., Ltd. (the "Company"). These statements reflect the Company's current analysis of existing information and trends. Actual results may differ from expectations based on risks and uncertainties that may affect the Company's businesses.



## Summary

- > Revenues 185.3 billion JPY (+1.9%)
  - Tamiflu: approx. 1.8 times higher, reflecting a large flu season
  - Domestic sales excl. Tamiflu: flat YoY growth as new product sales offset by decline of Epogin/HCV product sales and the impact of NHI price revision
  - Overseas sales: double-digit growth led by Actemra export
  - Other operating revenues: approx. 30% decline due to a YoY decrease in one-time income
- Operating Income 34.3 billion JPY (-2.6%):
  - Drop in gross profit associated with an unfavorable product mix outweighed cost containment
- ➤ Net Income 20.9 billion JPY (+22.2%)
  - Extraordinary loss of 6.5 billion JPY recorded last year due to the earthquake



### Financial Overview Jan - Jun

(Billion JPY)

(Pillion IDV)		2011		2012		Growth		
	(Billion JPY)	Jan-Jun As % of Revenues		Jan-Jun As % of Revenues		Growth	%	
Re	evenues	181.9		185.3		+3.4	+1.9	
	Sales	174.8		180.0		+5.2	+3.0	
	excl. Tamiflu	170.2		171.9		+1.7	+1.0	
	Tamiflu	4.6		8.1		+3.5	+76.1	
	Other Operating Revenues	7.2		5.3		-1.9	-26.4	
Op	perating Income	35.2	19.4	34.3	18.5	-0.9	-2.6	
	Non-operating Income	1.3		1.0		-0.3	-23.1	
	Non-operating Expenses	0.4		1.0		+0.6	+150.0	
Or	dinary Income	36.2	19.9	34.3	18.5	-1.9	-5.2	
	Extraordinary Gain	-		0.0		+0.0	-	
	Extraordinary Loss	7.6		0.0		-7.6	-100.0	
Ne	t Income	17.1	9.4	20.9	11.3	+3.8	+22.2	

Sales excl. Tamiflu	
Domestic	-0.5
Overseas	+2.2
➤ Sales of Tamiflu*	+3.5
➤ Other Operating Revenues	-1.9
Decline in one-time income	
➤ Operating Income	-0.9
➤ Non-operating Inc./Exp.	-1.0
➤ Extraordinary Gain/Loss	+7.6
Decline in Extraordinary Los	SS
Loss on disaster	-6.5
Asset retirement obligations	-1.0

Average exchange rate (JPY)

CHF

EUR

2011 Jan-Jun 2012 Jan-Jun 90.38 85.82 103.39 114.86

\* Tamiflu

Ordinary

2011 Jan-Jun 2012 Jan-Jun Growth +3.7 4.1 7.8 Govt. Stockpile etc. 0.5 0.4 -0.1

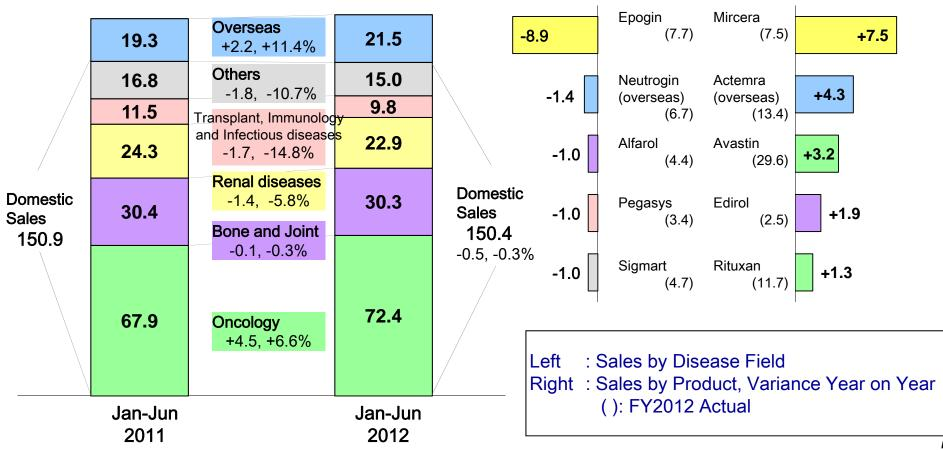


## Sales (excl. Tamiflu) Jan - Jun

(Billion JPY)

Sales (excl. Tamiflu) 171.9 (+1.7, +1.0%)

170.2





### Tamiflu Sales Performance

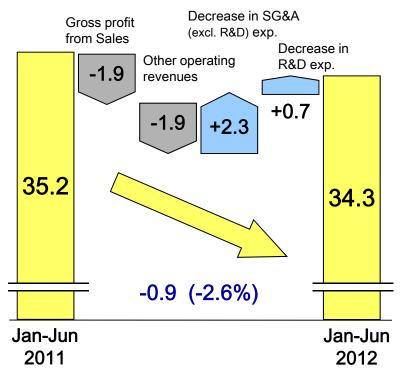
									Fiscal Term	Sales									
(E	Billion JPY)	FY2	005.12	FY20	06.12	FY20	07.12	FY20	08.12	FY20	09.12	FY20	10.12	FY20	11.12	FY20	12.12	2 Seasonal	
		Jan-Jun	Jul-Dec	Jan-Jun	Jul-Dec	Jan-Jun	Jul-Dec	Jan-Jun	Jul-Dec	Jan-Jun	Jul-Dec	Jan-Jun	Jul-Dec	Jan-Jun	Jul-Dec	Jan-Jun	Jul-Dec	Sales	sentinel <sup>s</sup> (millions
	2004-05	23.2																24.6	1.47
	2005-06		11.9	9.9														21.8	0.92
	2006-07				3.7	5.0												8.7	1.01
	2007-08						5.2	1.4										6.6	0.66
Ordinary	2008-09								5.7	11.0								16.7	1.27
	2009-10										25.2	1.4						26.6	2.02
	2010-11												0.2	4.1				4.3	1.26
	2011-12														1.3	7.8		9.1	1.63
	2012-13																1.5	-	-
	Ordinary	35.1	(+26.5)	13.6	(-21.5)	10.2	(-3.4)	7.1	(-3.1)	36.2	(+29.1)	1.6	(-34.6)	5.4	(+3.8)	9.3	(+3.9)		
									1		1				1				1
	2005-06		0.2	6.5														6.7	
	2006-07				17.9	18.9												36.8	
	2007-08						9.6	0.2										9.8	
Govt.	2008-09								1.1	14.4								15.5	
Stockpile etc.	2009-10										25.6	10.6						36.2	
	2010-11												5.9	0.5				6.4	
	2011-12														2.8	0.4		3.2	İ
	2012-13																0.0		
	Govt. Stockpile etc.	0.2	(+0.2)	24.4	(+24.2)	28.5	(+4.1)	1.3	(-27.2)	40.0	(+38.7)	16.6	(-23.4)	3.3	(-13.3)	0.4	(-2.9)		•
		23.2	12.0	16.3	21.6	23.8	14.8	1.6	6.8	25.4	50.8	12.0	6.1	4.6	4.1	8.1	1.5	1	
	Total	35.2	(+26.6)	38.0	(+2.8)	38.7	(+0.7)	8.4	<u> </u>	76.2	L	18.2	L	8.7	(-9.5)	9.7	(+1.0)	1	

<sup>\*</sup>Total patients number of the controlled samples in the infectious Diseases Weekly Report, period between late October and mid-April (between early July 2009 and mid-March 2010 for 2009/2010), published by Japan's National Institute of Infectious Diseases.



## Operating Income Jan - Jun

(Billion JPY)



(Billion JPY)	2011	2012	Growth		
(Billion of 1)	Jan-Jun	Jan-Jun	Growth	(%)	
Revenues	181.9	185.3	+3.4	+1.9	
Cost of Sales	74.5	81.7	+7.2	+9.7	
Gross Profit	107.4	103.5	-3.9	-3.6	
Sales	100.2	98.3	-1.9	-1.9	
Other Operating Revenues	7.2	5.3	-1.9	-26.4	
SG&A (excl. R&D) exp.	45.3	43.0	-2.3	-5.1	
R&D exp.	26.9	26.2	-0.7	-2.6	
Operating Income	35.2	34.3	-0.9	-2.6	

- Decrease in Gross Profit from Sales -1.9
- Decrease in Other Operating Revenues -1.9
   Decrease in one-time income
- Decrease in SG&A (excl. R&D) exp. +2.3
   Cost containment
- Decrease in R&D exp. +0.7
   Completion of late stage projects



# Financial Overview Apr - Jun

(Dillion IDV)	2011		2012		Crosseth	
(Billion JPY)	Apr-Jun	As % of Revenues	Apr-Jun	As % of Revenues	Growth	%
Revenues	96.2		95.0		-1.2	-1.2
Sales	94.4		93.2		-1.2	-1.3
excl. Tamiflu	94.0		92.9		-1.1	-1.2
Tamiflu	0.4		0.3		-0.1	-25.0
Other Operating Revenues	1.8		1.8		+0.0	+0.0
Cost of Sales	39.4		42.1		+2.7	+6.9
Gross Profit	56.8	59.0	52.9	55.7	-3.9	-6.9
SG&A (excl. R&D) exp.	23.2		22.0		-1.2	-5.2
R&D exp.	13.9		13.2		-0.7	-5.0
Operating Income	19.6	20.4	17.7	18.6	-1.9	-9.7
Non-operating Income	1.2		1.5		+0.3	+25.0
Non-operating Expenses	1.4		1.2		-0.2	-14.3
Ordinary Income	19.5	20.3	18.0	18.9	-1.5	-7.7
Extraordinary Gain	-		0.0		+0.0	-
Extraordinary Loss	0.5		0.0		-0.5	-100.0
Net Income	12.1	12.6	11.5	12.1	-0.6	-5.0

(Bi	llion	JPY)
`		,

➤ Sales excl. Tamiflu	-1.1
Mircera	+4.5
Avastin	+2.2
Edirol	+1.3
Rituxan	+0.8
Epogin	-5.3
Neutrogin (overseas)	-1.3
Actemra (overseas)	-1.1
➤ Sales of Tamiflu*	-0.1
➤ Other Operating Revenues	5
	+0.0
➤ Operating Income	-1.9

Tamiflu	2011	2012	Growth	
	Apr-Jun	Apr-Jun		
Ordinary	0.4	0.3	-0.	
Govt. Stockpile etc.	-	-		



## Financial Overview Jan - Jun

(Billion JPY)		Actual	Forecast on Feb. 1			
		2012	2012			
		Jan-Jun	Jan-Jun	Achiev. (%)		
Revenues		185.3	195.5	94.8		
	Sales	180.0	189.5	95.0		
	excl. Tamiflu	171.9	181.2	94.9		
	Tamiflu	8.1	8.3	97.6		
	Other Operating Revenues	5.3	6.0	88.3		
Operating Income		34.3	36.5	94.0		
Ordinary Income		34.3	37.0	92.7		
N	et Income	20.9	22.0	95.0		

	Actual	Forecast	on Feb. 1
(Billion JPY)	2012 Jan-Jun	2012 Jan-Jun	Achiev. (%)
Sales excl. Tamiflu	171.9	181.2	94.9
Oncology	72.4	74.4	97.3
Avastin	29.6	30.7	96.4
Herceptin	13.5	12.7	106.3
Rituxan	11.7	11.3	103.5
Xeloda	5.2	7.3	71.2
Tarceva	4.5	3.6	125.0
Bone and Joint	30.3	31.4	96.5
Actemra	7.9	7.8	101.3
Evista	7.6	8.0	95.0
Svenyl	5.9	6.8	86.8
Edirol	2.5	2.7	92.6
Renal	22.9	28.3	80.9
Epogin	7.7	8.7	88.5
Mircera	7.5	12.1	62.0
Transp., Immun., Infectious	9.8	11.9	82.4
Pegasys	3.4	5.6	60.7
Copegus	1.0	1.2	83.3
Others	15.0	14.8	101.4
Overseas	21.5	20.4	105.4
Actemra	13.4	12.3	108.9
Neutrogin	6.7	6.5	103.1



# Impact from Foreign Exchange

(Billion JPY)	FX impacts Jan-Jun (vs. Forecast on Feb. 1)				
	-0.3				
Revenues	Neutrogin (Overseas)	-0.3			
	Actemra (Export)	+0.2			
	Other Operating Revenues	-0.2			
Cost of sales SG&A expenses	Cost of Roche products Overseas SG&A exp., etc.	-0.1 +0.1			
Operating Income	-0.3				
Non-operating Inc./Exp.	i and exchange forward contracts				
Ordinary Income	-0.9				

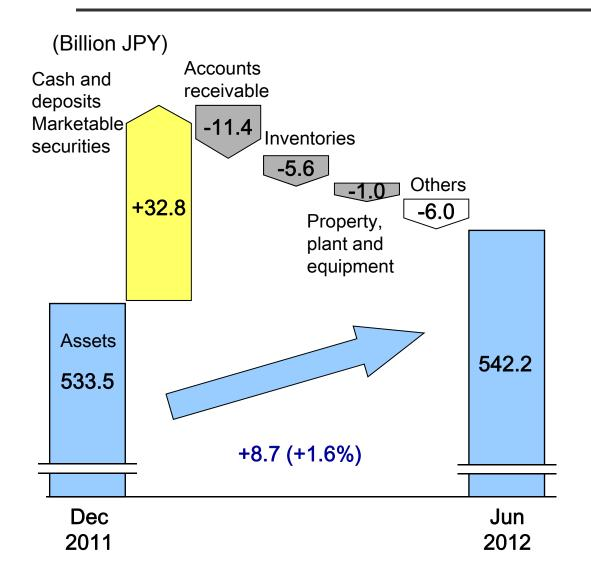
FX rate to the JPY	1CHF	1EUR
Assumption as of Feb 1 (Jan – Dec)	85.00	109.00
Actual Jan – Jun avg.	85.82	103.39

## [Reference] Historical exchange rates to the JPY (Jan-Jun)





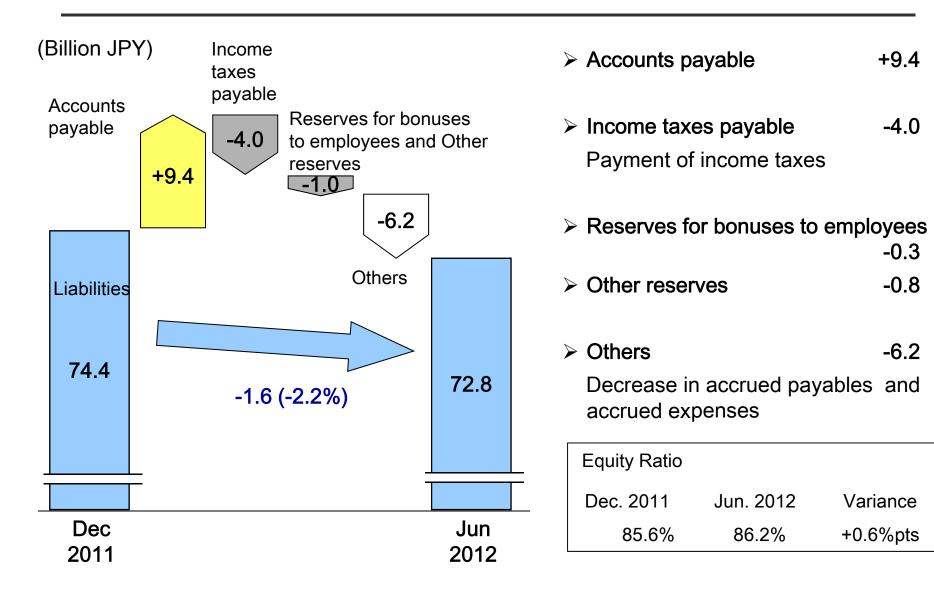
## Balance Sheet Items (Assets)



- ➤ Cash and deposits +22.8
- ➤ Marketable securities +10.0
- Accounts receivable -11.4Seasonal change
- ➤ Inventories -5.6
- > Property, plant and equipment -1.0
- Others -6.0
   Decrease in account receivables
   other and deferred tax assets



## Balance Sheet Items (Liabilities)





### Cash Flow Statement Jan - Jun

Cook flow from operating activities 150.2
<ul> <li>➤ Cash flow from operating activities +50.3</li> <li>Income before taxes and minority interests +34.4</li> <li>Depreciation and amortization +7.1</li> <li>Decrease in working capital +26.4</li> <li>Decrease in trade notes and accounts receivable +11.5</li> <li>Decrease in inventories +5.5</li> </ul>
Payments for loss on disaster Income taxes paid  Cash flow from investing activities Increase in marketable and investment securities -8.7 Purchases of noncurrent assets -7.2
Cash flow from financing activities -11.3  Cash dividends paid -10.9  Cash dividends paid to minority interests  -0.4



# **Overview of Development Pipeline**

CHUGAI PHARMACEUTICAL CO., LTD.
Senior Vice President
Head of Project Lifecycle Management Unit
Yutaka Tanaka

July 26/27, 2012



## Projects under Development (as of 26 Jul. 2012)

	Phase I	Phase II	Phase III	Filed
Oncology	CIF/RG7167 - solid tumors CKI27/RG7304 - solid tumors PA799 - solid tumors WT4869 - myelodysplastic syndromes (PI/II) - solid tumors RG3638/onartuzumab - NSCLC	AF802 - NSCLC (PI/II) GC33/RG7686 - liver cancer RG340/Xeloda - aGC ★ RG435/Avastin - glioblastoma (relapsed)	RG435/Avastin - GC - aBC - glioblastoma RG1273/pertuzumab - aBC RG3502/ trastuzumab emtansine - BC GA101 (RG7159)/ obinutuzumab - NHL	RG1273/pertuzumab - BC ★ RG1415/Tarceva - NSCLC (1st line) ★
Bone & Joint		RG484/Bonviva(oral) - osteoporosis	NRD101/Suvenyl - enthesopathy	RG484/Bonviva (inj) - osteoporosis★
Autoimmune	SA237 - RA RG7415/rontalizumab - SLE★		MRA/Actemra (overseas) - RA (sc)	MRA/Actemra (Japan) - RA (sc)
CNS	RG1450 /gantenerumab - alzheimer's disease	RG7090 (mGluR5) - major depressive disorder	RG1678/bitopertin(GlyT1) - schizophrenia	
Others	CIM331 - atopic dermatitis ★ RG3637/lebrikizumab - asthma		CSG452/tofogliflozin - diabetes	



## Development Status - Oncology



### RG1273/pertuzumab:

HER2 positive breast cancer

Filed in May 2012



#### Tarceva:

Non-small cell lung cancer (1st line)

Filed in Jun. 2012



#### Avastin:

Adjuvant breast cancer

Did not meet primary endpoint in global P3 study



## Development Status - Oncology



#### Xeloda:

Adjuvant gastric cancer

Started P2 in Jul. 2012

Co-development with Yakult Honsha



AF802 (Overseas):

Non-small cell lung cancer

Started P1/2 in May 2012



Actemra: Pancreatic cancer

Development suspended

Difficulty in clinical evaluation of efficacy and safety



# **Development Status**

### - Bone & Joint, Autoimmune, Others



### RG484 (injection):

### Osteoporosis

Filed in Jul. 2012

Co-development with Taisho Pharma



### RG7415/rontalizumab:

Systemic lupus erythematosus

Started P1 in Jul. 2012



#### CIM331:

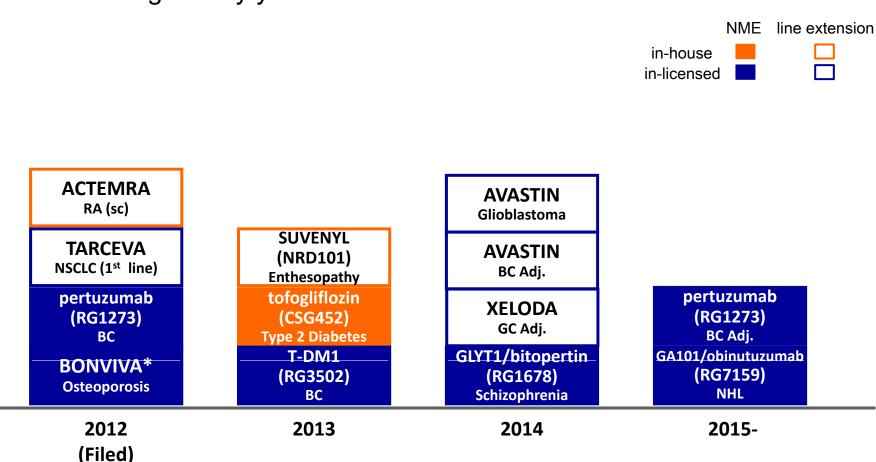
**Atopic dermatitis** 

Started P1 in Sep. 2011



## Projected Submissions (Post PoC products and NMEs)

Seamless filings every year

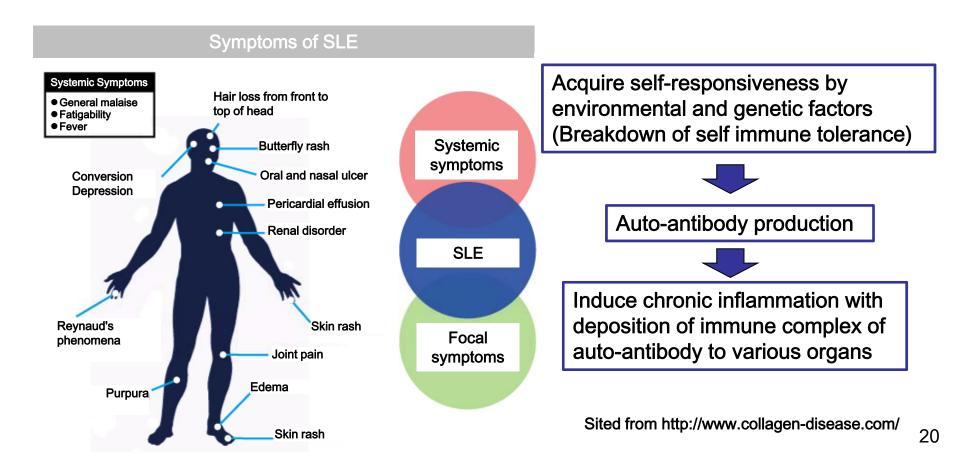


\*Overseas brand name



### Rontalizumab - SLE and the Pathophysiology

- No. of patients: 53,000
- Autoimmune diseases with male: female ratio of 1:9
- Symptoms: Systemic symptoms, focal symptoms such as skin and joint symptoms, organ disorders
- Standard treatment: Steroid, Immunosuppresants

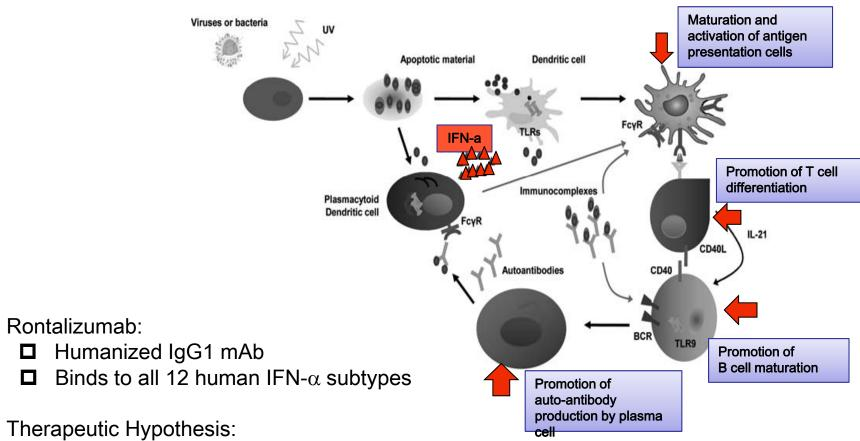




#### Rontalizumab - SLE and IFN-α: Mode of Action

IFN- $\alpha$  drives processes important in pathogenesis of SLE

Ann Rheum Dis 2010;69:1603–1611. (modified)



- - Blocking IFN-α may down-regulate processes that contribute to chronic inflammation, reduce signs/symptoms of SLE



## Update on the Requests Made by Unapproved Drug Committee

- Review Committee of development request for Unapproved Drugs/indication
  - 7 out of 8 products (9 out of 10 indications including additional dosages) officially requested by MHLW at the 1<sup>st</sup> round have been approved.
  - Products remaining from the1<sup>st</sup> round {(Avastin (OC) and Bactramin)} and products from the 2<sup>nd</sup> round {Avastin (GBM) and Herceptin (dosage)} are shown below.

	Product	Indication	<b>Current Situation</b>
1st round requests	Avastin	Ovarian cancer	Planning
	Pulmozyme	Improvement of pulmonary function in patients with cystic fibrosis	Launched in June 2012
	Bactramin	Prevention & treatment of pneumocystis pneumonia	Filed on 13 Feb. 2012
	Avastin	Recurrent glioblastoma	Study on-going
2nd round requests	Herceptin	Weekly dosage with chemo-therapy for HER2 + adjuvant breast cancer	NDA based on evidence in the public domain: Under assessment

### Contacts: Corporate Communications Dept.

#### **Corporate Communications Group**

Tel: +81 (0)3-3273-0881 Fax: +81 (0)3-3281-6607

e-mail: pr@chugai-pharm.co.jp

Hitoshi Aikawa, Koichi Kawahara, Kae Miyata, Hiroshi Araki

#### **Investor Relations Group**

Tel: +81 (0)3-3273-0554 Fax: +81 (0)3-3281-6607

e-mail: ir@chugai-pharm.co.jp

Mac Uchida, Yusuke Tokita, Chisato Kitamura, Yuka Minoshima